

Introduction

2023 BUDGET

Mayor

G. Michael Moeller

Councilmembers

Ward 1 James J. Surgeon C. Susan Taylor Ward 2 Kimberly L. Baker Howard M. Abrams

Ward 3 Charles G. Caverly Nancy E. Medvick

Ward 4 Steven A. Borgmann Norman A. Rhea

Administration

Tracey A. Anderson, City Administrator Danielle A. Oettle, Director of Finance Joann M. Cova, City Clerk William D. Carson, Chief of Police Cliff S. Baber, Director of Public Works Michael L. Zeek, Director of Community Development James E. Carver, Director of Economic Development Amy M. Hays, Director of Parks and Recreation Howard Paperner, City Attorney

Municipal Court

Kevin R. Kelly, Municipal Judge

Table of Contents

Introduction	Page No.
Letter of Transmittal	i
Principal Officials of the City	
Maryland Heights at a Glance	1
Organization Chart	2
Vision, Values and Strategic Goals	3
Strategic Goal Performance Measures	4-9
Major Budget Policies	
Revenue Projections	
Budget Presentation Award	
Budget Process	19
~	

Revenues

All Funds

Revenues & Expenditures by Fund	.47
Statement of Budgeted Revenues & Expenditures &	
Changes in Fund Balance	48
Revenue & Expenditure Graphs	50
Schedule of Budgeted Expenditures by Fund	51
Personnel Schedule	52

Revenue & Expenditure Schedule by Fund

General Fund	57
Streetlight Fund	64
Tourism Tax Fund	68
Capital Improvement Fund	70
Forfeiture Fund	73
Parks Fund	75
Reserve Fund	79
American Rescue Plan Fund	82
Sewer Lateral Fund	84
Police Training Fund	86
Dorsett Road TIF Fund	88
Westport Plaza TIF Fund	90
Beautification Fund	92
Community Center Debt Service Fund	94

Program Budgets

User's Guide90	6
----------------	---

Program Budgets continued	Page No.
Executive/Legislative	106-118
Mayor, City Council	
Administration	119-165
City Clerk, Legal Services, City Adminis Resources, Communications, Central Se Management, Information Technology	-
Finance	166-174
Finance	
Community Development	175-191
Planning and Zoning, Inspections	
Economic Development	
Economic Development, Promotion of	Tourism
Public Works	209-256
Engineering and Administration, Roads Stormwater, Streetlighting, Solid Waste, Equipment Maintenance, Sewer Lateral, Projects Management	Vehicle and
Police	
Police Administration, Patrol Services, I Police Communications, Community Se Records	0
Municipal Court	
Municipal Court	
Parks and Recreation	
Parks and Recreation Administration, Re Services, Community Center Maintenan ment Center Maintenance, Aquaport, Pa Maintenance, Beautification	ce, Govern-
Human Services	363-367
Human Services	
Debt Service	
Debt Service	
Community Center Debt Service Fund	

Appendix

Position Classification Plan	377
Position Pay Plan	381
Demographic Data	385
Debt Service and Bonds Schedule	387
Glossary of Frequently Used Terms	388
Frequently Used Abbreviations and Acronyms	392

Capital Improvement Program

1		2
(r		
4	-	
-		

20

2025 - 2027 Capital Improvement PlanCII	27 Capital Improvement Plan C	IP 1
---	--------------------------------------	------

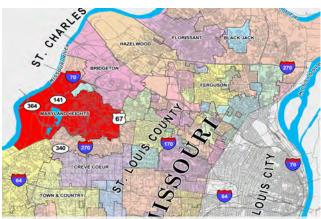
Maryland Heights at a Glance

Our City

Maryland Heights, incorporated in 1985, operates under the City Administrator form of Mayor/Council government and is a Third-Class City as defined by Missouri statutes.

The City occupies 23.42 square miles and is located 21 miles northwest of downtown St. Louis. Maryland Heights is served by two award-winning school districts, Pattonville and Parkway, and four fire protection districts—Maryland Heights, Creve Coeur, Monarch and Pattonville. These school and fire districts are politically independent from the City. Maryland Heights is both a residential community and an employment center. The city has a population of 28,284 occupying approximately 13,425 housing units and an estimated 43,257 jobs at 2,035 businesses. Services provided by the city include:

- Police patrol and investigations
- Street maintenance and other public works functions
- Recreation and park services
- Planning and zoning
- Licensing, permitting, and inspections
- Municipal court



Maryland Heights within St. Louis County



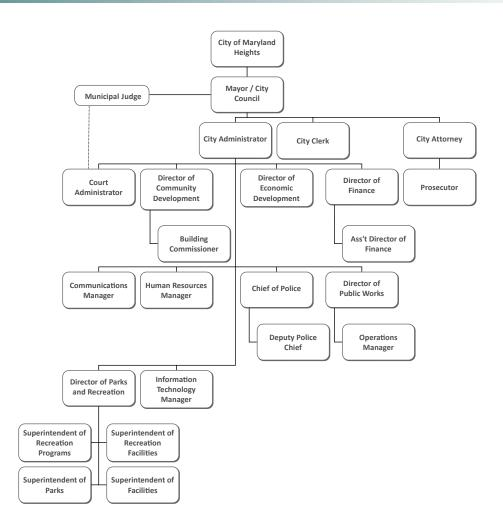
Government Center in the spring



Residents in Parkwood Park



Our Organization



Р	ersonnel		
	2021	2022	2023
Administration	15.50	15.00	14.50
Finance	4.00	4.50	4.00
Community Development	17.25	19.25	20.25
Economic Development	2.00	2.00	2.00
Public Works	29.00	29.00	29.00
Police	93.90	99.90	100.90
Municipal Court	3.80	3.80	3.80
Parks & Recreation	83.16	83.79	81.08
Total Personnel (FTE)	248.61	257.24	255.53

The City of Maryland Heights adopted a Vision Statement, along with a guiding set of Core Values and Strategic Goals. The Vision Statement represents what Maryland Heights will be, and the Values and Goals specify how Maryland Heights will achieve that vision. The City is in the process of updating its strategic plan and Resident Satisfaction Survey.

In order to measure progress, each Strategic Goal is accompanied by several Key Performance Indicators. Data for these indicators is collected throughout the year and is compared to previous years, other agencies, and established benchmarks in order to gauge the City's progress. The following pages provide Key Performance Indicator data, organized by Strategic Goal area.

Maryland Heights' vision - what we will be:

Maryland Heights is a great place to call home where residents of all ages come together, where businesses seek to locate, and where the region comes to play.

Maryland Heights' values and goals - how we will get there:

Value #1: **Responsibility** - We will manage our financial and human resources prudently and efficiently. Related Strategic Goal: Financial Stability

Value #2: **Planning** - We realize change is inevitable; it is our responsibility to prepare for it. Related Strategic Goal: City Services Related Strategic Goal: Economic Development Related Strategic Goal: Public Safety

Value #3: **Balance** - We believe consideration of the interest of residents, businesses and visitors are important to our future.

Related Strategic Goal: Economic Development Related Strategic Goal: Quality Housing Related Strategic Goal: City Services

Value #4: **Communication** - We emphasize clear, timely two-way communication between the city and those we serve.

Related Strategic Goal: Building Community

Value #5: **Equity** - We treat all those receiving city service fairly and equitably. Related Strategic Goal: City Services

Strategic Goal 1: Quality Housing - "We will be proactive in maintaining and improving our housing stock to stabilize population and home ownership in our city."

What we do to improve housing:

	2020	2021	2022*
Single Family Housing Re-occupancy Inspections	1,299	1,315	1,128
Occupancy inspections ensure inspected homes are up to code			
Multi Family Housing Re-occupancy Inspections	2,129	2,328	2,340
Occupancy inspections ensure inspected apartments are up to code			
Concrete Sidewalk Repaired or Replaced, in Square Feet	9,691	6,914	8,000
Sidewalks in good condition encourage walking and reinforce positive perceptions of the city			
Sewer Lateral Repairs Completed	75	70	75
Sewer laterals are an essential piece of home infrastructure			
Street Sweeping Miles	371	507	400
Street sweeping keeps city-maintained streets in appealing condition			
Trees Maintained	1,147	672	800
Maintaining trees enhances the natural beauty of the city and contribute to environmental quality			
City Newsletter Articles Covering this Topic	13	15	22
Newsletter articles raise awareness of home improvement and maintenance issues			

Outcomes we track:

	2020	2021	2022*
Average Sale Price of Single-Family Homes in Maryland Heights	\$199,900	\$212,544	\$246,000
Average Number of Days on Market for Single-Family Homes Sold in City	8	6	18



Residents in Parkwood Park



Maryland Heights Night Out



Police give out ice cream before movie night

Strategic Goal 2: Building Community - "We will create connections between people and places to enhance the sense of community in our city."

What we do to build community:

	2020	2021	2022*
Facebook Posts	663	904	1,100
Social media is one way our residents can directly connect and interact with the city			
Issues of City Newsletter	12	12	8
The city newsletter is another means of directly communicating with our residents			
Total Senior Program Attendance (all senior programs)	2,899	6,267	9,577
The city offers a variety of programs tailored for older residents			
Parks Facilities Reservations	59	245	250
The use of city parks facilities is an indicator of overall use of city parks			
Dogport Memberships	123	216	125
Dogport - the city's dog park - provides another venue for residents to interact			
Maryland Heights Night Out Block Parties	0	20	17
Maryland Heights Night Out is a community-wide civic engagement effort focused around block parties that encourage neighborly communication and interaction with public officials. This event was modified in 2020 to not include block parties due to COVID-19.			

Outcomes we track:

	2020	2021	2022*
Total Number of Senior Newsletters Distributed (mail & email)	640	741	785
The Communications Division overhauled the mailing list to remove seniors who no longer participated in programs and/or no longer wished to receive the newsletter in the mail.			
Total Number of Social Media Accounts Maintained by the City	15	17	18
Total Senior Lunch Attendance	205	213	1,200
Total Number of New Facebook "Likes" (City Page)	663	449	450
Total Number of New Facebook "Likes" (Parks and Recreation Page)	540	369	650
Total Number of New Facebook "Likes" (Police Page)	717	1,078	1,200
Total Number of New Facebook "Likes" (Aquaport Page)	61	-32	25
Number of Transportation Services (One-Way Trips) for Seniors and/Disabled	5,546	8,107	8,000

Strategic Goal 3: City Services - "We will strive to preserve and continually improve the level of service enjoyed by residents and businesses in our city."

What we do to improve city services:

	2020	2021	2022*
Average Issuance Time for Conditional Use Permits (# of days)	35	38	43
Reducing the amount of time to issue a C.U.P. saves businesses money			
Building & Grounds Maintenance Work Orders Completed	919	1,124	1,100
Maintaining city property ensures residents enjoy high quality public spaces			
Park Work Orders Completed	113	178	250
Park work orders ensures residents enjoy high quality, well-maintained parks facilities			
Concrete Pavement Replaced (square yards of concrete)	763	1,369	1,000
Pavement replacement keeps city streets in good condition			

Outcomes we track:

	2020	2021	2022*
Traffic Control Signs Installed/Replaced (each)	145	211	350
Sewer Lateral Investigations	86	80	85
Linear Feet of Creeks Cleaned	2,500	2,500	2,500
Recycling Quantity in Tons Annually Collected from Residences	1,940	1,865	1,883
Total Number of Utility Tax Rebate Applications Processed	1,328	1,300	1,300



Residents in Vago Park.



Electronic Recycling event



Utility Tax Rebates

Strategic Goal 4: Financial Stability - "We will continue to utilize sound fiscal policies and prudent budgeting to ensure long-term stability in our city."

What we do to maintain financial stability:

	2020	2021	2022*
General Fund/Reserve Fund Year-End Balance	\$24,000,000	\$27,000,000	\$29,000,000
The Reserve Fund serves as a financial safety net for the city			
Reserve Fund Balance as a Percentage of General Fund Expenditures	102%	117%	110%
City policy is to maintain at least 75% of General Fund expenditures in the Reserve			

Outcomes we track:

	2020	2021	2022*
Annual Audit Completed with an Unqualified Opinion from Auditor	Yes	Yes	Yes
Distinguished Budget Presentation Award Received	Yes	Yes	Yes
Achievement for Excellence in Financial Reporting Award Received	Yes	Yes	Yes

* projected

Strategic Goal 5: Public Safety - "We will provide responsive, proactive and effective enforcement of laws and codes in order to maintain a safe environment for residents, businesses and visitors in our city."

What we do to improve public safety:			
	2020	2021	2022*
Percent of Emergency Calls Responded to in 4 Minutes or Less	75%	75%	75%
How quickly the police respond is a key element of public safety			
Percent of Non-Emergency Calls Responded to in 7 Minutes or Less	87%	87%	88%
How quickly the police respond is a key element of public safety			
Detective Bureau Case Clearance Rate	42%	42%	45%
The clearance rate measures the effectiveness of our detective bureau			

Outcomes we track:

	2020	2021	2022*
Uniform Crime Report - Ratio of Part I Crimes Reported per 1,000 Population	35	35	35
Canine Narcotic Responses/Events	130	147	199
Dispatcher Performance Audits	119	104	90

Strategic Goal 6: Economic Development - "We will enhance and diversify our economic base in order to maximize our commercial space and developable land, create jobs, maintain financial strength of local governmental jurisdictions serving our residents, and improve the quality and appearance of our city."

What we do to improve the economy:

	2020	2021	2022*
Commercial re-occupancy inspections	320	351	312
Inspecting properties as they are re-occupied ensures inspected properties are up to code			
Building inspections	2,990	3,578	5,062
Building inspections ensure new construction is up to code			
Right of Way Mowing (each)	10	10	10
Right-of-Way mowing maintains the city as an attractive place to do business			
Street Sweeping (miles)	371	507	400
Street sweeping maintains the city as an attractive place to do business			

Outcomes we track:

	2020	2021	2022*
Annual Total Assessed Value of All Real Property in Maryland Heights	\$1,161,666,200	\$1,197,817,196	\$1,220,821,450
Revenue Generated by one-half cent Sales Tax	\$4,163,097	\$4,289,765	\$4,650,000
Commercial Space Occupancy Rate	92.57%	91.75%	88.66%
Industrial Space Occupancy Rate	96.44%	96.33%	93.93%
Hotel Revenue per Available Room	\$62	\$45	\$60
The hospitality industry has been significantly impacted by COVID-19 and the related travel and gathering-size limitations put in place.			
Average Hotel Room Rate	\$92	\$82	\$99
The hospitality industry has been significantly impacted by COVID-19 and the related travel and gathering-size limitations put in place.			
Businesses Licensed as of 12/31 (includes home-based businesses)	1,875	2,035	1,681



Metro Dorsett Center on Dorsett Road

Strategic Goal 7: Creating Identity - "We will enhance our identity and visual appearance in order to strengthen our position as a desirable residential community, as a major business center and as the hospitality hub of the region."

What we do to create identity:

	2020	2021	2022*
Facebook Posts	663	904	1,100
Social media is one way our residents can directly connect and interact with the city			
Cultural Arts Events	7	7	7
These events can attract people from throughout the region ${\mathscr C}$ promote cultural awareness			
Maryland Heights Night Out Block Parties	0	20	17
Maryland Heights Night Out is a community-wide civic engagement effort focused around block parties that encourage neighborly communication and interaction with public officials. This event was modified in 2020 to not include block parties due to COVID-19.			
Trees Maintained	1,147	672	800
Maintaining the urban canopy improves the environment and appearance in the City.			
Concrete Pavement Replaced (square yards of concrete)	763	1,369	1,000
Pavement replacement keeps city streets in good condition			

Outcomes we track:

	2020	2021	2022*
Visits to the City Website	228,225	232,818	240,000
Total Senior Lunch Attendance	205	213	1,200
Senior luncheons were suspended due to COVID-19 and associated social distancing protocols and gathering size restrictions.			
Aquaport Attendance	0	41,564	50,000
Aquaport did not open for the 2020 season due to remodeling construction.			
Total Number of New Facebook "Likes" (Parks and Recreation Page)	540	369	650



Maryland Heights Night Out



Senior Luncheon



The Flowrider at Aquaport

Annual Budget

The budget is intended to present a complete financial plan for the coming budget year and includes the following information:

- 1. A budget message describing the important features of the budget and major changes from the preceding year;
- 2. Estimated revenues to be received from all sources for the budget year with a comparative statement of actual or estimated revenues for the preceding two years, itemized by year, fund and source;
- 3. Proposed expenditures for each department, office, and other classification for the budget year, together with a comparative statement of actual or estimated expenditures for the preceding two years, itemized by year, fund, activity and object of expenditure;
- 4. The amount required for the payment of interest, amortization, and redemption charges on any debt of the City;
- 5. A general budget summary. (RSMO 67.010)

Balanced Budget

The proposed budget and any revised budget must conform to the statutory requirement that the total proposed expenditures from any fund shall not exceed the estimated revenues to be received, including debt issuances, transfers from other funds, and advances from other funds plus any unencumbered balance or less any deficit estimated for the beginning of the budget year. (RSMO 67.010)

Budget Officer

The City Administrator is the designated Budget Officer charged with preparing a proposed budget for submission to the City Council. (RSMO 67.020, Ord. 3759)

Fiscal Year

The City's fiscal year begins January 1 and runs through December 31. (Ord. 3759)

Accounting, Auditing and Reporting

The accounts of the City are organized on the basis of funds, each of which is considered a separate accounting entity with self-balancing accounts that comprise its assets, liabilities, equity, revenues, and expenditures.

The City's budget consists of 14 distinct funds, all of which are in the governmental fund category. The City's funds fall within four fund types:

General (2)

General and Reserve Funds

Special Revenue (10)

Streetlight, Parks, Tourism, Sewer Lateral, Dorsett TIF, Westport Plaza TIF, Police Training, Police Forfeiture, American Rescue Plan, Beautification Funds

Debt Service (1)

Community Center Debt Service Fund

Capital Projects (1)

Capital Improvement Fund

The City maintains its records and presents fund financial statements on the modified accrual basis of accounting: revenues are recorded when susceptible to accrual, i.e. measurable and available. Available means collectable within the current period or soon enough thereafter to be used to pay liabilities of the current period. Expenditures are recorded when the liability is incurred.

The budget for all funds is prepared on the modified accrual basis, except that encumbrances are reflected as expenditures and market value adjustments for investments held in the General Fund are not recorded.

The City accounts for advances between funds as an asset in the fund providing the advance and as a liability in the fund receiving the advance. For budgetary purposes, any advance received is treated as a source of funding and an advance provided to another fund is not considered as available until repaid. Repayments increase the fund balance of the fund that receives repayment.

An independent audit of all funds is performed annually. (Ord. 3759) The City produces annual financial statements in accordance with U.S. Generally Accepted Accounting Principles (GAAP).

Other City Funds

The following city funds are not included in the 2023 budget:

- Trust and agency a custodial fund to account for court bonds and escrow deposits made for certain development projects. This fund is unavailable to finance city services.
- Retiree Health Plan an OPEB fund used to fund eligible retirees' health insurance benefits.
- Ice Arena an enterprise fund established in 2018 pursuant to various agreements with the Legacy Ice Foundation to construct and operate a multipurpose sports and entertainment facility. The facility opened in 2019. (See "Ice Arena" in this introductory section.)

Level of Control

The City Council exercises control at the program level. Capital improvements are controlled at the project level. (Ord. 3759)

Budget Transfers

Transfers within the budget may be made as follows:

- Heads of departments may transfer within a program with the approval of the City Administrator. (Ord. 3759)
- Heads of departments may make transfers between programs within their departmental budget up to \$12,000 with prior approval from the Finance Director and City Administrator (Ord. 3759)
- Transfers in excess of the above limits, transfers between departments, transfers between funds and transfers from contingency require majority approval of the City Council (Ord. 3759)

Budget Revisions

Budget revisions must be approved by a majority vote of the City Council. (Ord. 3759) Such revisions are subject to the balanced budget requirement. (RSMO 67.030)

Rebudgeting

To accommodate the potential changes in city revenues and demand for services, as well as provide for greater flexibility in the budgetary process, the City Council reviews the budget at mid-year to make any necessary adjustments or corrections.

Capital Expenditures

The City considers the expenditure of \$5,000 or more on an item that has an expected life of over one year to be a capital asset for purposes of classification of expenditure.

Capital Improvement Plan (CIP)

Annually, the City updates its five-year Capital Improvement Plan (CIP) and makes all capital investments costing over \$100,000 in accordance with the plan. The City's CIP includes a funding plan. City funds provide financing of capital improvements (see below).

Capital Improvement Fund

Funds infrastructure and facility projects not designated in another fund.

Streetlight Fund

Funds projects related to lighting city streets including new installations, replacements and upgrading of poles and fixtures.

Parks Fund

Funds major improvements and acquisition of parks facilities including playgrounds, the aquatic park, and related buildings, parking areas, pavilions and restrooms.

Debt

The State of Missouri authorizes cities to incur indebtedness in an amount up to 10% of the assessed value of taxable property by citizen vote to issue general obligation debt. In 2023, this would allow the City to borrow (with voter approval) about \$120 million. No debt is currently issued or authorized under this limitation.

The City has adopted a policy (Resolution 2014-1151) that establishes the parameters of issuing long-term debt.

In 2015, the City issued \$15 million in "certificates of participation" to fund 50% of the construction cost of a new community center (see "Community Center Construction and Financing"). The certificates do not

constitute an indebtedness of the City within the meaning of any constitutional or statutory restriction.

In 2020, the City issued \$20,640,000 of Tax Increment Financing (TIF) and Special District Revenue Bonds to finance eligible redevelopment costs in the Westport Plaza Redevelopment Area. The Series 2020 Bonds were issued pursuant to the TIF Act for the purpose of refunding notes previously issued, funding a debt service reserve and paying issuance costs. The debt service is payable from proceeds of the bonds and certain revenues generated within the district. These bonds do not constitute an indebtedness within the meaning of any constitutional or statutory limitation.

See "Ice Arena" in this section for information on the governmental obligations of the debt issuance for the Centene Community Ice Center. See Appendix for debt service schedule.

Gaming Tax Revenues

The City receives 20% of its total revenues from taxes generated by a casino located within the City. From 2015 to 2019, the City used 70% of gaming taxes to fund general services and 30% to finance certain capital improvements (Resolution 2014-1156). In response to the financial impacts of COVID-19, the City Council adopted Resolution 2020-1310 which directs all gaming taxes received in 2020 and 2021 to be distributed to the General Fund.

Beginning in 2022, distribution of gaming taxes reverted back to the previous policy of 70% to the General Fund and 30% to the Capital Improvements Fund (Resolution 2014-1156) and should remain for the foreseeable future.

Reserve Fund

The purpose of the Reserve Fund is to provide resources to other city funds to avoid deficits, maintain sufficient funds for cash flow needs of all city funds in order to minimize external borrowing, and provide for unanticipated expenditures or revenue shortfalls.

 Any unencumbered budgetary balance existing in the General Fund at the end of a fiscal year shall be transferred to the Reserve Fund. Likewise, if a deficit balance exists in the General Fund at year end, a transfer from the Reserve Fund shall be made to offset the negative fund balance. The 2023 budget projects \$448,650 will be transferred to reserves.

- 2. If any city fund other than the General Fund has a negative fund balance at the end of the fiscal year, a transfer or advance from the Reserve Fund shall be made to avoid any deficit. If the Council determines that the fund will repay the funds from future years' resources, an advance shall be made. If the Council determines that there will be no repayment, a transfer shall be made.
- 3. Subject to appropriation, the City has agreed to transfer up to \$625,000 a year to the Ice Center Fund to replenish a draw on the Debt Service Reserve Fund of the Series 2018 A bonds, should that occur, and a transfer equal to the amount of the debt service payment on the Subordinate 2018 B bonds, should the operating revenues fail to cover the annual debt service payment of the bonds that were issued to finance the facility. (See "Ice Arena" and "Operating Transfers (4)" in this introductory section.)

The City strives to maintain a fund balance in the Reserve Fund equal to seventy-five percent (75%) of annual expenditures of the General Fund. The 2023 budget projects a year-end Reserve Fund balance of \$29 million, which equates to 110% of 2023 General Fund budgeted expenditures (\$26 million). (Resolution 2014-1155; Ordinance 2014-3932)



Mayor Michael Moeller

Operating Transfers

There will be six operating budget transfers in 2023.

- General Fund budgeted revenues for 2023 plus other transfers in exceed expenditures by \$448,650. The amount will be transferred to the Reserve Fund.
- 2. The Park Fund will transfer \$985,000 to the Community Center Debt Service Fund to provide for financing obligations in 2023 on the long-term debt.
- 3. The Park Fund will annually transfer funds to General Fund to offset a part of the administrative costs contained in the General Fund related to parks and recreation activities. The General Fund expenditures include centralized costs for property and liability insurance, human resources, legal services, and financial and accounting costs. The allocation to the Park Fund is computed as the fund's pro-rata share of the administrative costs based on the percentage of total city salaries expended in the Park Fund. The transfer shall equal \$100,000 or the amount derived in this formula, whichever is lower.

The 2023 budget estimates total salaries (all funds) of \$22.8 million of which \$4 million is in the Park Fund. Therefore, the percent of total city wages in Park Fund is 17%. The total cost of administrative services in the General Fund as listed below is \$2.8 million. The Park Fund share as provided in the formula is \$2.8 million times 17%, or \$485,000. The amount of the transfer for 2023 is limited to \$100,000.

2023 General Fund Administrative Expenditures (in thousands)

I	/
Property & Casualty Insurance	\$530
Legal	150
Finance & Accounting	620
Information Technology	1,167
Human Resources	389
Total	\$2,856
Park Fund Share (17%)	\$485

- 4. As detailed in "Ice Arena" in this Introductory Section, the City has agreed, subject to annual appropriation, to transfer up to \$625,000 per year to The Ice Arena Fund to replenish any needed use of the Debt Service Reserve on the Series 2018A bonds issued to construct the facility, and an additional \$344,000 to cover the Subordinate 2018 B bonds, if needed. The 2023 budget provides for a transfer from the Reserve Fund to the Ice Arena Fund. The transfer will occur only if needed under the provisions of the financing agreement.
- 5. Pursuant to a financing agreement, the City will transfer \$175,000 in 2023 to the Ice Center Fund. (See Ice Center Fund in these policies.)
- 6. A special revenue fund was established in 2021 (Ord 2021-4623) to account for the proceeds and uses of federal assistance received from the American Rescue Plan Act of 2021. The 2022 budget includes a transfer of \$2.2 million from the American Rescue Plan Fund to the General Fund to cover estimates of eligible general government expenditures (see "American Rescue Plan").

Contingency

In the event of unanticipated needs as a result of litigation, grant-matching, natural disasters, revenue shortfalls, etc., the City has resources to address the situation. Most of the individual funds have unappropriated fund balances that can be utilized. In the event that unforeseen events result in a fund deficit, the Reserve Fund provides advances or transfers to other funds (see Advances). (Ordinance 3426)

Fund Balances

The City's budgetary fund balances will total \$35 million at the end of 2023, a decrease of \$3.9 million from the end of 2022.

The decrease is the result of using accumulated balances in the Capital Improvement fund for specific capital projects and the potential back stop payments for the Ice Center Debt Service.

Advances

The Reserve Fund provides advances to funds that have temporary deficits that are expected to repay the fund from future years' resources. Capital projects that are funded from the receipts of gaming taxes may need advances to prevent external borrowing for the financing of improvements.

Advances are treated as transfers of fund balance. Therefore, a fund receiving a transfer can utilize the funds for budgetary purposes. A fund making the advance (Reserve Fund) experiences a reduction in budgetary fund balance until the advancement is repaid. This ensures that advances do not exceed current available resources.

Investments

The City invests public funds in a manner that provides the highest investment return with maximum security while meeting daily cash flow demands and conforming to all state and local statutes governing the investment of public funds. (RSMO 30.950, Resolutions 2008-942, 2009-1017, 2013-1113 and 2014-1136)

Unencumbered Funds

Unencumbered appropriations lapse at year-end.

Parks and Recreation Funding

Since 1996, the City has levied a sales tax of one-half cent to fund parks and stormwater activities. Beginning in 2015, the City distributes 100% of the sales tax to the Parks Fund. (Resolution 2014-1156)

In addition to the sales tax, revenues from recreation program fees, grants, and donations are received by the Parks Fund. Resources in the Parks Fund are used to pay the costs associated with parks and recreation facilities and programs included in the department's budget. Further, the Parks Fund annually transfers funds to the Community Center Debt Service Fund equal to the principal and interest obligations due and the General Fund for administrative support. (See "Operating Transfer" in this section.)

The Capital Improvement Plan for 2023 through 2027 utilizes the revenues and fund balance of the Parks Fund and grant revenues anticipated to invest in expansion, renovations and improvements to recreation facilities. In 2023, the City anticipates receiving \$286 thousand in grants to make improvements to Vago Park and 1.45 million in federal grant funds for road rehabilitation projects on Fee Fee and Adie roads.

Ice Arena

In 2018, the City entered into various agreements to finance, construct and operate a new 277,000 square foot multi-purpose ice complex. Construction began in late summer of 2018; the facility opened in September of 2019. Pursuant to an operating agreement with the City, the St. Louis Legacy Ice Foundation ("Operator") will manage all aspects of the Ice Arena. An Operating Committee established by the Operator, which the City has the right to appoint a majority of the members, will provide oversight and make specified decisions with respect to the facility.



Centene Community Ice Center



Walking in Creve Coeur Lake Memorial Park



Outside the Maryland Heights Community Center

The Ice Arena Fund is an Enterprise Fund of the City and is included in the Comprehensive Annual Financial Report for the City's fiscal period ending each December 31; however, the "Operating Year" of the facility begins on September 1 and ends the following August 31 to coincide with ice sport activities. On or before July 1 of each year the Operator shall submit to the committee an Annual Plan budget for the succeeding year that includes an Operating Budget.

As explained below in detail, the City's annual obligation from governmental funds, subject to appropriation each year, consists of two separate commitments:

1. Annual payments that include the City's use of the facility

Pursuant to a financing agreement between the City, the St. Louis Legacy Ice Foundation and the St. Louis Ice Center Community Improvement District to issue \$55.5 million in revenue bonds, the City will make annual payments.

The 2023 budget provides for a transfer of \$175,000 from the Park Fund to the Ice Arena Fund to satisfy the commitment that also includes recreational use of the facility by the Parks and Recreation Department for programming time and special events.

2. Backstop to the Debt Service

The financing agreement also provides that the City, subject to appropriation by the City Council, in the event of shortfalls, to provide up to \$625,000 in additional annual payments to replenish the debt service reserve of the Series 2018A bonds. The 2023 budget includes a transfer of \$625,000 and \$344,000 from the Reserve Fund to the Ice Arena Fund in the event this "backstop payment" is necessary.

Public Safety Sales Tax

In 2017, St Louis County voters approved a half-cent sales tax to provide for public safety. The County receives 37.5% of the proceeds. The remaining 62.5% is distributed based on population to the municipalities and the County (based on the population of the County's unincorporated areas). The City accounts for the sales

tax separately from other revenues and expects \$1.7 million from this source in 2023. Among other public safety efforts, the City's police department has a 2023 General Fund budget of \$12.6 million; in 2017, the last year prior to the passage of the tax, the City expended \$10.6 million on police activities. Personnel and police activity costs in the police department are \$2 million higher in the 2023 budget than 2017.

Pay Plan

In 2018, the City implemented a market-based pay plan for all City employees. The City has identified peer cities which offer similar jobs and have resources available to compensate employees among the highest in the regional area. The City identifies where they wish to rank among the group of comparator cites and will periodically adjust the pay scale accordingly. No adjustments were made to the pay scale during 2021; including step increase for non-exempt staff. There was a 2% market adjustment to the budget in 2022 and the 2023 budget includes a 5% market adjustment for all full-time personnel.

The personnel costs reflect an assumption that full-time positions are filled for the entire year with no turnover. Employees are paid based on 2080 hours per year, twenty-six periods of 80 hours.

Economic Outlook

The 2023 budget was prepared with the assumption that the City will experience a return to normal economic activity at levels close to 2019, the year prior to the pandemic. The City relies heavily on the hospitality industry including business and leisure travel to generate tax revenues and other fees. The 2023 budget plan uses 2019 as a pre-pandemic base year to calculate revenue estimates. Certain City revenues such as gaming tax, sales tax, and utility tax are more prone to impacts of economic fluctuations.

Specifically, for several years prior to the pandemic, gaming taxes averaged \$10 million annually. The 2023 budget projects a moderate recovery to \$9.28 million which is 93% of the base year of 2019. The anticipated moderate recovery for this revenue source is due to a

slow return in attendance and operational challenges to bring the activity at the Casino to pre-pandemic levels.

In 2023 the City's half-cent sales tax to fund Parks and Recreation is estimated at 99% of pre-pandemic levels. During 2022, half-cent taxes generated 93% of 2019 amounts based on recent receipts in the second half of fiscal year 2022.

The 2023 budget anticipates the City's share of a countywide sales tax to be 99% of levels seen in 2019. Recent months taxes have been trending closer to amounts collected in the same period prior to the pandemic.

Utility taxes rely heavily on commercial activity within the City. Commercial activity has returned to near normal since the downturn created by the pandemic and natural gas prices have sky rocketed. The 2023 budget predicts 98% of pre-pandemic amounts.

The 2023 expenditure budget reflects a return to prepandemic service activity with an expected increase of 7.5% (\$2.9 million) over 2021 projections. Travel expenditures related to employee training were drastically reduced in 2021 due to pandemic restrictions and reduced resources are restored in the 2023 budget. Certain capital projects were delayed due to market conditions. The personnel budget reflects a 5% market adjustment for all full-time city staff. After years of scrutinizing capital projects on an as necessary basis, the 2023 budget plans for the completion of delayed capital projects and purchases.

American Rescue Plan

The City's share of the American Rescue Plan Act of 2021 is \$5.4 million. This federal assistance provides partial relief of revenue losses incurred by the City of over \$8 million due to the COVID-19 pandemic.

The City established the American Rescue Plan Fund in 2021 to track revenues and eligible uses of grant proceeds. The 2023 budget plan includes the use of the remaining \$2.2 million of these funds. This amount will be transferred to the General Fund to cover eligible government expenditures for residential trash hauling.

Using this one-time revenue source to offset general government expenditures allows the City time to evaluate the full impact of COVID-19 pandemic on revenues, and identify new revenue streams or costcutting measures. Meanwhile, the City will be able to maintain current staffing levels without disruption to service levels.

(in thousands)					
	Actual	Actual	Actual	Estimated	Budget
	<u>2019</u>	<u>2020</u>	<u>2021</u>	<u>2022</u>	<u>2023</u>
Gaming Taxes	9,983	5,704	8,067	9,000	9,281
Utility Taxes	5,537	5,021	5,228	5,368	5,445
Sales Taxes	11,245	9,699	10,059	10,950	11,143
Cigarette Taxes	57	57	53	53	53
Road & Bridge	2,171	2,089	2,226	2,288	2,314
Hotel Taxes	368	158	237	320	320
Licenses/Permits	1,861	1,935	2,289	2,611	2,179
Court	989	495	548	750	750
Investment Income	1,165	630	295	397	750
Intergovernmental/Donations	488	2,688	1,155	1,582	2,203
Recreation User Fees	2,177	738	1,586	1,713	2,008
Sewer Lateral Tax	375	372	374	375	375
Incremental/Special Districts	5,626	3,810	1,678	2,908	3,012
Other	312	321	498	145	145
Total	42,354	33,717	34,293	38,460	39,978

Revenues by Source: All Funds

Revenue Projections

Total revenue for 2023 is expected to be 4% (\$1.5 million) higher in 2023 than 2022. The City will use \$2.2 million of federal assistance from the American Rescue Plan during 2023 to offset general government expenditures (refer to "American Rescue Plan" for further details). Additionally, \$1.7 million of grants and donations will be used to cover eligible expenditures related to a capital project.

Other notable increases:

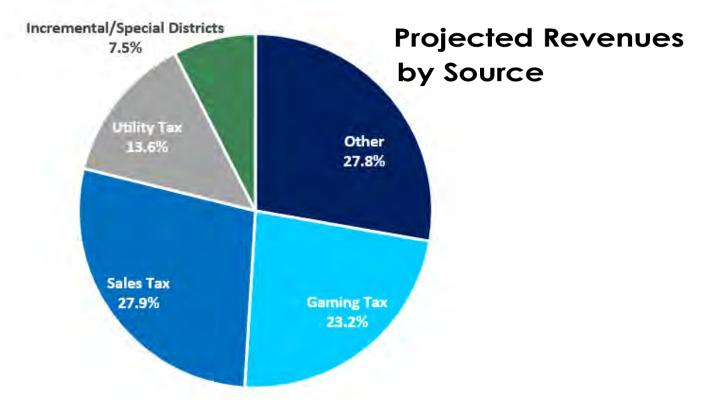
Gaming taxes are expected to be \$200 thousand higher (2%) in 2023 than 2022. Even with the anticipated increase, gaming taxes will be \$700 thousand less than pre-pandemic levels. Gaming taxes are 20% of 2022 City revenue sources; however, this percentage is lower than a typical year due to an influx of one-time revenue sources.

Sales Taxes are expected to increase 1.8% in 2023 from 2022. This assumes a return to more normal retail activity.

Recreation User Fees are expected to be 17% higher in 2023 compared to 2022. Anticipated increases in demand are expected as health restrictions related to COVID-19 pandemic have stopped. Estimated revenues reflect anticipated higher demand for recreation programs as well as higher activity levels at the newly renovated water park.

In-person court resumed in July 2021 after being virtual due to the pandemic. Court revenues are expected to slowly increase to pre-pandemic levels as backlogs of cases are processed.

Tourism tax is anticipated to remain flat and have climbed back to almost normal. Leisure and business travel increased in 2022 and is expected to continue to remain strong. Additionally, several hotels in the city are being updated and renovated.



Budget Presentation Award

The Government Finance Officers Association of the United States and Canada (GFOA) presented its award for Distinguished Budget Presentation to the City of Maryland Heights for the annual budget for the fiscal year beginning January 1, 2022.

To receive this award, a governmental unit must publish a budget document that meets program criteria as a policy document, as an operations guide, as a financial plan and as a communications medium.

The award is valid for one year only. The City believes its current budget continues to conform to the program requirements and it will be submitted to GFOA for judging of eligibility for another award for fiscal year 2023.

The City has received this award for the last 35 consecutive years.

Additional Budget Education Resources

The City of Maryland Heights produces and makes available to the public several documents that provide more financial information. The City's **Annual Comprehensive Financial Report (ACFR)** provides very detailed information about the City's finances in a given year. The City's **Popular Annual Financial Report (PAFR)** provides a summary of the ACFR for a given year and is created to communicate the City's financial position to tax payers in more generalized, easier to consume terms. Additionally, the City produces a **Budget in Brief**, which is a summary of the City's annual budget document and presents information in a layout and language choice that is easier to consume. The current version of all three documents are available at these links:

- www.marylandheights.com/ACFR (Coming Soon)
- <u>www.marylandheights.com/PAFR</u>
- <u>www.marylandheights.com/BudgetBrief</u>



GOVERNMENT FINANCE OFFICERS ASSOCIATION

Distinguished Budget Presentation Award

PRESENTED TO

City of Maryland Heights Missouri

For the Fiscal Year Beginning

January 01, 2022

Christopher P. Morrill

Executive Director

